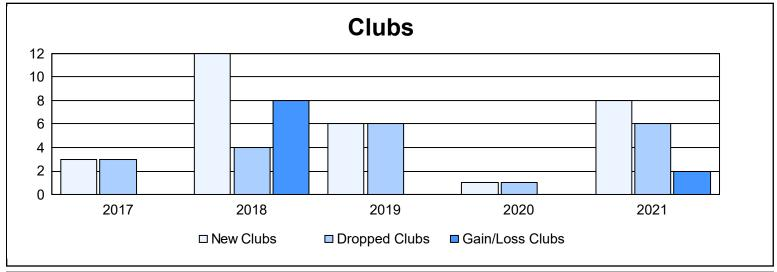
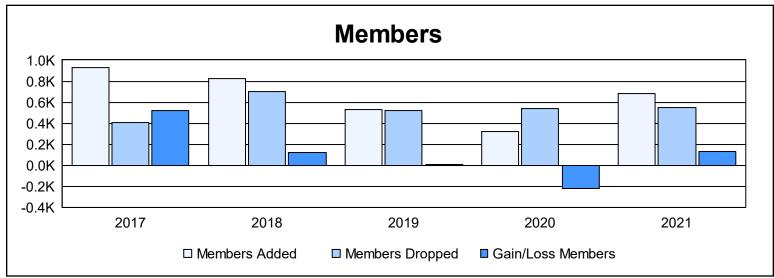
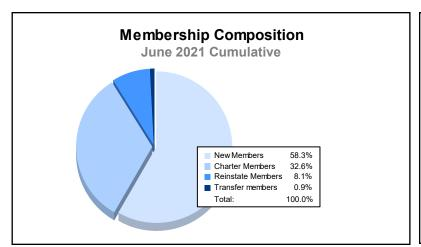
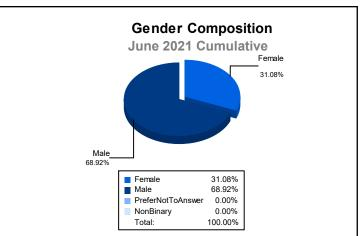
District 320 E As of June 2021 Cumulative

Year	New Clubs	Dropped Clubs	Gain/ Loss Clubs	New Members	Charter Members	Reinstate Members	Transfer Members	Total Member Added	Total Members Dropped	Gain/ Loss Members
2016-2017	3	3	0	792	82	24	27	925	402	523
2017-2018	12	4	8	541	256	25	3	825	703	122
2018-2019	6	6	0	230	191	109	3	533	523	10
2019-2020	1	1	0	190	65	52	15	322	543	-221
2020-2021	8	6	2	395	221	55	6	677	547	130
Average	6	4	2	430	163	53	11	656	544	113









MBR0065 Page 2 of 2 5/10/2022 2:55:33AM